PARK MODELS

THE PERFECT CHOICE FOR A QUALITY, AFFORDABLE AND SPACIOUS COTTAGE ALTERNATIVE.





The True North, Comfortable and Free

ditte.

his another of the states



Innovation and Quality define success

General Coach Canada is a renowned Canadian manufacturer that stands at the forefront of the industry, exemplifying a commitment to innovation and exceptional quality. With a rich history rooted in crafting top-tier recreational vehicles, General Coach Canada has consistently pushed the boundaries of design and technology. Their relentless pursuit of innovation ensures that their products not only meet, but exceed the evolving expectations of customers. From material selection to the meticulous craftsmanship, their products showcase a dedication to excellence. Moreover, General Coach Canada takes pride in offering one of the best warranties in the market, providing customers with a sense of security and confidence in their investment. This combination of innovation, quality, and warranty underscores General Coach Canada's position as a leader in the manufacturing landscape. Delivering a superior and lasting experience for all those who choose their products.



Pages 4-11

Pages 12-19

Pages 20-27



Ultra-modern

Immersing itself in the avant-garde realm of architectural innovation, General Coach Canada is at the forefront of the ultra-modern design movement. With a commitment to pushing the boundaries of conventional aesthetics, we bring forth the Black Diamond, a collection of spaces that redefine contemporary living. From cutting-edge materials, to sleek geometric structures, each park model is meticulously crafted to embody the essence of the modern era, where innovation and elegance converge seamlessly.

Welcome to the future of design at General Coach Canada.





BLACK DIAMOND SERIES



STANDARD SPECIFICATIONS

Additional Options Available. Contact Us For Details.

All Black Diamond Edition park model trailers manufactured by General Coach Canada are constructed in compliance with the stringent standards of the C.S.A. - Z241 Park Model Standard.

CONSTRUCTION

10" Heavy Duty I Beam Steel Chassis w/ Cross Members Double Axles and Detachable Hitch
Seamless Fibre Mesh Underbelly
90" Sidewall Height
2"x4" Wall Studding on 16" Centres – R12
2"x8" Transverse Floor Joists on 16" Centres – R24
¾" T&G Plywood Subfloor Glued & Screwed
Custom Roof Pitch Engineered Roof Trusses –R20
7/16" OSB Roof Sheathing with 151b Felt Paper
30 Year Fiberglass Shingles w/ Ice and Water Shield
11.25" Vented Soffit with 2"x6" Fascia Board
6 Mil Vapor Barrier on Roof and Sidewalls
¼" OSB Exterior Sheathing with Building Wrap

ELECTRICAL

50 Amp Hydro Service with 25' Plug In Cord (2) Exterior GFCI Receptacle Near Entry & Patio Door (2) Exterior Coach Light Near Entry & Patio Door (1) USB Combination Outlets in Living Room (2) USB Combination Outlets in Bunk Bedroom (2) USB Combination Outlets in Master Bedroom (2) Reading Lights for Bunk Bedrooms (1) Island Receptacle (1) CO2 Detector LED Low Profile Pot Lights Throughout LED Brushed Gold Pendants Over Islands/Peninsulas LED Matte Black Vanity Light in Bathrooms LED Strip Lighting in MBR Overhead Cabinetry LED Strip Lighting in Island Overhang LED Backlit Headboard MBR (White Light) Dimmer Switches for Main Living, Kitchen and MBR Decora Style Receptacles & Light Switches

KITCHEN & APPLIANCES

Stainless Steel 17 Cuft Refrigerator (Top Freezer) Stainless Steel 5 Cuft Self Cleaning Gas Range Stainless Steel OTR Microwave / Vent Hood Solid Surface Countertops Double Compartment Undermount SS Sink Brushed Gold Kitchen Faucet w/ Pullout Spray Head Custom Built Box Style Modular Cabinetry Matte Flat Panel Cabinet Doors w/ Soft Close Hinges Matte Flat Panel Drawers w/ Soft Close Slides Brushed Gold Cabinet / Drawer Pull Bars

INTERIOR DÉCOR

Interior Wall Construction on 16" Centres Vinyl Wrapped Drywall Ceiling Throughout White 5 Panel Interior Doors Throughout Matte Black Lever Door Handle & Hinge Throughout Durable Rolled Vinyl Flooring Throughout Sandlot Grey Roller Blinds Throughout Matte Black Rod w/ Grommet Drapery @ Patio Pre-finished White Wire Shelving/ Closet Rod Painted White Trim Package Throughout 3/4" Door & Window Jambs Throughout 3 1/2" Crown Molding Throughout 2 3/4"Door and Window Casing Throughout 1 7/16" Baseboard in Common Areas (5) Cabinet Colour Options Available (4) Interior Décor Packages Available

WINDOWS & DOORS

Black Casement & Awning Thermopane Windows Black (6', 8', 9'or 12') Vinyl Thermopane Patio Door No Window Grills Black Insulated Aluminum 3 Panel Lite Frosted Exterior Door (34" x 80") Black Aluminum Storm Door with Screen (34" x 80") ¾" Window and Door Jambs Matte Black Exterior Door Pin Lock and Handle set Spray Foam Insulated Windows and Doors Low E240 Tinting

HEATING & COOLING

40,000 or 60,000 BTU Forced Air LP Furnace Digital Wall Mount Thermostat Heat Duct & Registers Within Insulated Floor Cavity Prep Only for Basement Air Conditioning Unit

PLUMBING

Uponor ProPex – Polyethylene Water Lines ABS Drainage / Waste Pipes Water Heater By-pass & Low Point Drain RINNAI On Demand Tankless Water Heater (1) Frost Free Exterior Faucet Near Sink

BATHROOM

Custom Built Modular Cabinet Vanity Stainless Steel Undermount Sink 54"/60" Molded Fiberglass Tub/Shower Matte Black Curved Shower Rod with Curtain Matte Black Towel Bar & Tissue Holder Brushed Gold Diverter, Tub & Shower Faucet Brushed Gold Vanity Faucet Smart / Comfort Height Toilets 80 CFM Flex Exhaust Fan Medicine Cabinet with Mirror on Door

BEDROOMS

(MBR) Overhead Cabinets Above Bed (MBR) Closets w/ Drawers & Frosted Glass Doors (MBR) LED Backlit Headboard (Bunk) Drawers Below Bottom Bunk (Bunk) 5" Foam Mattresses (Bunk) Powder Coated Steel Railing and Ladder

7

EXTERIOR

CanExel Siding w/ Smart Trim Black Soffit & Aluminum Fascia Custom Designed Rooflines









































BDE 850-2 540 SQ.FT.













11

Download a PDF of any floor plan at WWW.GENERALCOACHCANADA.COM

Luxurious comfort


Indulgence meets tranquility in our Resort Series park models, where we redefine the very essence of luxurious comfort. From the moment you step into one of our Resort park models, the warm ambience, bespoke interiors, and attention to detail envelop you in an oasis of comfort. Sink into sumptuous seating, bask in the glow of a fireplace, and relish the seamless integration of nature through panoramic windows.

At General Coach Canada, we redefine the art of park model living.





RESORT SERIES



STANDARD SPECIFICATIONS

Additional Options Available. Contact Us For Details.

All Resort series park model trailers manufactured by General Coach Canada are constructed in compliance with the stringent standards of the C.S.A. - Z241 Park Model Standard.

CONSTRUCTION

10" Heavy Duty I Beam Steel Chassis w/ Cross Members
Double Axles and Detachable Hitch
Seamless Fibre Mesh Underbelly
90" Sidewall Height
2"x4" Wall Studding on 16" Centres – R12
2"x8" Transverse Floor Joists on 16" Centres – R24
¾" T&G Plywood Subfloor Glued & Screwed
4/ 12 Roof Pitch w/ Engineered Roof Trusses – R20
7/16" OSB Roof Sheathing with 15lb Felt Paper
30 Year Fiberglass Shingles
11.25" Vented Soffit with 2"x6" Fascia Board
6 Mil Vapor Barrier on Roof and Sidewalls
¼" OSB Exterior Sheathing with Building Wrap

ELECTRICAL

50 Amp Hydro Service with 25' Plug In Cord Exterior GFCI Receptacle Near Entry & Patio Door (2) Exterior Coach Light Near Entry & Patio Door (1) USB Combination Outlets in Living Room (2) USB Combination Outlets in Bunk Bedroom (2) USB Combination Outlets in Master Bedroom (2) Ceiling Fan with Light Kit, Remote (LR, MBR) (2) Reading Lights for Bunk Bedrooms (1) Island Receptacle (1) CO2 Detector Smoke Detector LED Low Profile Pot Lights Throughout LED Matte Black Pendants Over Islands / Peninsulas LED Matte Black Vanity Light in Bathrooms LED Strip Lighting in MBR/OTHER BR Overhead Cabinetry Dimmer Switches for Main Living, Kitchen and MBR Decora Style Receptacles & Light Switches

KITCHEN & APPLIANCES

Stainless Steel 17 Cuft Refrigerator (Top Freezer) Stainless Steel 5 Cuft Self Cleaning Gas Range Stainless Steel OTR Microwave / Vent Hood Laminate Kitchen Counter with Rolled Edge Double Compartment Stainless Steel Sink Matte Black Kitchen Faucet with Pullout Spray Head Custom Built Box Style Modular Cabinetry 5 Pc Thermofoil Cabinet Doors w/ Soft Close Hinges 5 Pc Thermofoil Cabinet Drawers w/ Box Glides Matte Black Cabinet / Drawer Pull Bars

INTERIOR DÉCOR

Interior Wall Construction on 16" Centres Vinyl Wrapped Drywall Ceiling Throughout White 2 Panel Interior Doors Throughout Matte Black Lever Door Handle & Hinge Throughout Durable Rolled Vinyl Flooring Throughout Custom Designed Coordinated Valances Throughout White Horizontal Dual Shade Blinds Throughout Matte Black Rod w/ Grommet Drapery @ Patio Pre-finished White Wire Shelving/ Closet Rod 3/4" Door & Window Jambs Throughout 2 3/4" Crown Molding Throughout 2 3/4"Door and Window Casing Throughout 1 7/16" Baseboard in Common Areas (3) Cabinet Colour Options Available (4) Interior Décor Packages Available

WINDOWS & DOORS

Single Hung Thermopane Vinyl Windows White (6', 8' or 9') Vinyl Thermopane Patio Door White Prairie Window Grills Insulated Alum Exterior Rain Glass Door (32" x 80") Aluminum Storm Door with Screen (32" x 80") ¾" Window and Door Jambs Matte Black Exterior Door Lock and Handle set Spray Foam Insulated Windows and Doors

HEATING & COOLING

40,000 or 60,000 BTU Forced Air LP Furnace Digital Wall Mount Thermostat Heat Duct & Registers Within Insulated Floor Cavity Prep for Basement Air Conditioning Unit

PLUMBING

Uponor ProPex – Polyethylene Water Lines ABS Drainage / Waste Pipes Water Heater By-pass & Low Point Drain 16GAL LP/ ELECRTIC Water Heater with DSI Ignition RINNAI On Demand Tankless Water Heater (Double) (1) Frost Free Exterior Faucet near Sink

BATHROOM

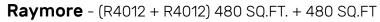
Custom Built Modular Cabinet Vanity White Porcelain Sink 54"/60" Molded Fiberglass Tub/Shower Matte Black Curved Shower Rod with Curtain Matte Black Towel Bar & Tissue Holder Matte Black Diverter, Tub & Shower Faucet Matte Black Vanity Faucet 1.28gal Low Flush Residential Toilet Insulated Tank 80 CFM Flex Exhaust Fan Medicine Cabinet with Mirror on Door

BEDROOMS

(MBR) Overhead Cabinets Above Bed (MBR) Closets w/ Drawers & Mirror Doors (Other Bedrooms) Overhead Cabinets Above Bed (Bunk) Drawers Below Bottom Bunk (Bunk) 5" Foam Mattresses (Bunk) Powder Coated Steel Railing and Ladder

EXTERIOR

GENTEK D-4.5 Vinyl Siding – Driftwood Finish Colonial Style Shutters – Front/ Door /Rear Side White Vinyl Soffit & Aluminum Fascia





Ridgetown 2 - (R4412) 535 SQ.FT.



Richelieu - (R4113) 538 SQ.FT.



Riverside - (R4213) 540 SQ.FT.



Restorton - (R4212 + R4212) 504 SQ.FT. + 504 SQ.FT.





Rustico 2 - (R4412) 540 SQ.FT.

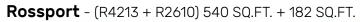


Ramsey - (R3914) 540 SQ.FT.

Rackerby - (R4412) 528 SQ.FT.

Ripley - (R4213) 540 SQ.FT.







Download a PDF of any floor plan at WWW.GENERALCOACHCANADA.COM



Ridgeway - (R4013 + R3213) 520 SQ.FT. + 416 SQ.FT.

Roslin - (R4313 + R2913) 539 SQ.FT. + 382 SQ.FT.







Rogerville - (R3914 + R3414) 540 SQ.FT. + 484 SQ.FT.







Rancheria - R4312 + R2012) 516 SQ.FT. + 215 SQ.FT.





RESORT SERIES

Download a PDF of any floor plan at www.GENERALCOACHCANADA.COM

General Coach Canada Warranty

1-year product warranty, factory to consumer via dealer. 5-year limited warranty for components and performance relating to structural integrity, weather penetration, electrical distribution system, plumbing and heating delivery systems, window and door performance.





All Park Models manufactured by General Coach Canada are constructed in compliance under the stringent guidelines of CSA Z241 Park Model Standards (Canada) or ANSI A119.5 Park Model Standards (United States). Designed for temporary recreational camping or seasonal use.



Relax and enjoy

Step into a haven of comfort with our meticulously crafted living space that is the Manor Series. Designed to be a sanctuary for relaxation and enjoyment, every corner of this space has been thoughtfully curated to evoke a sense of calm and delight. Large windows invite natural light to dance across the room, providing a seamless connection with the outside world.

Whether you choose to curl up with a good book, savor a moment of quiet reflection, or entertain loved ones in this inviting space, every detail has been considered to ensure your experience is nothing short of relaxing and enjoyable.







MANOR SERIES



All Manor series park model trailers manufactured by General Coach Canada are constructed in compliance with the stringent standards of the C.S.A. - Z241 Park Model Standard.

CONSTRUCTION

Heavy Duty I Beam Steel Chassis w/ Cross Members Axles and Detachable Hitch Seamless Fibre Mesh Underbelly 90" Sidewall Height 2"x3" Wall Studding on 16" Centres – R8 2"x8" Transverse Floor Joists on 16" Centres – R20 34" T&G Plywood Subfloor Glued & Screwed 4/ 12 Roof Pitch w/ Engineered Roof Trusses – R12 7/16" OSB Roof Sheathing with 15lb Felt Paper 30 Year Fiberglass Shingles 11.25" Vented Soffit with 2"x6" Fascia Board 6 Mil Vapor Barrier on Roof and Sidewalls 34" OSB Exterior Sheathing with Building Wrap

ELECTRICAL

30 Amp Hydro Service with 25' Plug in Cord
(1) Exterior GFCI Receptacle Near Entry Door
(2) Exterior Coach Lights Near Entry & Patio Door
(2) USB Combination Outlet in Bunk Room
(1) USB Combination Outlet in Living Room
(1) USB Combination Outlet in Master Bedroom
(1) CO2 Detector
(4) Reading Lights (Bunk Room, Master Bedroom)
Smoke Detector
LED Low Profile Pot Lights Throughout
LED Vanity Light in Bathroom
LED Pendant Lights—Island & Peninsulas w/ Seating
Decora Style Receptacles & Light Switches

KITCHEN & APPLIANCES

White 5 CuFt Gas Range White17 CuFt Refrigerator (Top Freezer) White OTR Microwave / Range Hood Combination Laminate Kitchen Counter with Snap Edge Finish Double Compartment Stainless Steel Sink Polished Chrome Faucet with Pullout Spray Head Custom Built Box Style Modular Cabinetry Thermofoil Cabinet Doors with Hidden Hinges Thermofoil Drawers with Metal Roller Glides Brushed Nickel Cabinet / Drawer Pull Bars

INTERIOR DÉCOR

Interior Wall Construction on 16" Centres Vinyl Wrapped Drywall Ceiling Throughout White 2 Panel Interior Doors Throughout Brushed Nickel Door Knob Hardware Throughout Durable Rolled Vinyl Flooring Throughout Custom Designed Coordinated Valances Throughout Day/ Night Shades with Patio Door Vertical Blind Pre-finished White Wire Shelving/ Closet Rod 3/4" Door & Window Jambs Throughout 2 ¾" Crown Molding Throughout 1 7/16" Door and Window Casing Throughout (3) Cabinet Colour Options Available (4) Interior Décor Packages Available

WINDOWS AND DOORS

White Single Hung Thermopane Vinyl Windows
White (6') Vinyl Thermopane Patio Door
Colonial Window Grills
Insulated Aluminum Exterior Door (32" x 82")
Aluminum Storm Door with Screen (32" x 80")
¾" Window and Door Jambs

HEATING AND COOLING

40,000 BTU Forced Air LP Furnace EL Ignition Analog Wall Mount Thermostat Heat Duct & Registers Within Insulated Floor Cavity Prep for Basement Air Conditioning Unit

PLUMBING

Uponor ProPex – Polyethylene Water Lines ABS Drainage / Waste Pipes Water Heater By-pass & Low Point Drain 16GAL LP Water Heater with DSI Ignition

BATHROOM

Custom Built Modular Cabinet Vanity White Porcelain Sink 54"/46" Molded Fiberglass Tub/Shower Polished Chrome Straight Shower Rod with Curtain Polished Chrome Towel Bar & Tissue Holder Polished Chrome Diverter, Tub & Shower Faucet Polished Chrome Vanity Faucet 1.28GAL Low Flush Residential Toilet Insulated Tank 70 CFM Exhaust Fan Medicine Cabinet with Mirror on Door

BEDROOMS

(MBR) Closets with Drawers & Mirrored Doors Above (MBR) Overhead Cabinets Above Bed (Bunk) Drawers Below Bunk Beds (Bunk) 5" Foam Mattresses (Bunk) Powder Coated Steel Railing and Ladder

EXTERIOR

GENTEK D-4.5 Vinyl Siding – Driftwood Finish Colonial Style Shutters – Front / door side White Vinyl Soffit & Aluminum Fascia

Millerton - (M3812) 460 SQ.FT.



Millerton 2 - (M4412) 537 SQ.FT.



Manchester - (M4012) 491 SQ.FT.



Manchester 2 - (M4512) 539.5 SQ.FT.



Middleton - (M4212) 515 SQ.FT.



Minniset - (M4113) 537 SQ.FT.



Melrose - (M3914) 538 SQ.FT.



Maricourt - (M3312) 399 SQ.FT.



Mirabel - (M4113) 540 SQ.FT.



Madison 2 - (M3914) 530 SQ.FT.



Milton - (M3914) 530 SQ.FT.



Marriott - (M4213) 539 SQ.FT.



Melbourne - (M4312) 535 SQ.FT.



McKellar - (M4113) 539 SQ.FT.



Maitland - (M4112) 494 SQ.FT.



Martensville - (M4213) 533 SQ.FT.

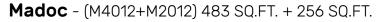


Marbella - (M3914 + M1812) 538 SQ.FT. + 213 SQ.FT.



Monaco - (M4113 + M2313) 539 SQ.FT. + 297 SQ.FT.







Malibu - (M4113 M1813) 539 SQ.FT. + 233 SQ.FT.



Morley - (M4213 + M2013) 561 SQ.FT. + 273 SQ.FT.



Minaki - (M4012 + M2112) 474 SQ.FT. + 237 SQ.FT.



Mattawa - (M4012 + M2012) 474 SQ.FT. + 237 SQ.FT.



Maidstone - (M3712 + M1812) 438 SQ.FT. + 213 SQ.FT.





Welcome to your cottage

Introducing our budget-friendly yet stylish park model, the Frontier Series. Designed with a focus on affordability without compromising on quality, these charming units redefine the possibilities of comfortable living. Compact and efficient, each space within the park model maximizes functionality, offering a cozy haven that suits various lifestyles. Thoughtfully selected materials and finishes provide a modern aesthetic while maintaining cost-effectiveness. The open floor plan promotes a sense of spaciousness, creating a versatile environment for living, dining, and relaxation.

Welcome to a community where affordability meets smart design, creating a space where you can thrive without breaking the bank.





FRONTIER SERIES



STANDARD SPECIFICATIONS

Additional Options Available. Contact Us For Details.

All Frontier series park model trailers manufactured by General Coach Canada are constructed in compliance with the stringent standards of the C.S.A. – Z241 Park Model Standard.

CONSTRUCTION

10" Heavy Duty I Beam Steel Chassis w/ Cross Members Double Axles and Detachable Hitch
Seamless Fiber Mesh Underbelly
90" Sidewall Height
2"x3" Wall Studding on 16" Centres – R8
2"x8" Transverse Floor Joists on 16" Centres – R20
¾" T&G Plywood Subfloor Glued & Screwed
4/ 12 Roof Pitch w/ Engineered Roof Trusses – R12
7/16" OSB Roof Sheathing with Architectural
30 Year Fiberglass Shingles
6 Mil Vapor Barrier on Roof and Sidewalls
¼" OSB Exterior Sheathing with Building Wrap

ELECTRICAL

30 Amp Hydro Service with 25' Plug in Cord (1) Exterior GFCI Receptacle Near Entry Door (1) Exterior Coach Light Near Entry Door (2) USB Combination Outlet in Bunk Room (1) USB Combination Outlet in Living Room (1) USB Combination Outlet in Master Bedroom (1) CO2 Detector Smoke Detector LED Low Profile Pot Lights Throughout Decora Style Receptacles & Light Switches

KITCHEN & APPLIANCES

White 5 CuFt Gas Range White17 CuFt Refrigerator (Top Freezer) White OTR Microwave / Range Hood Combo Laminate Kitchen Counter with Snap Edge Finish Double Compartment Stainless Steel Sink Polished Chrome Faucet with Pullout Spray Head Custom Built Box Style Modular Cabinetry Flat Panel Cabinet Doors with Hidden Hinges Flat Panel Drawers with Metal Roller Glides Brushed Nickel Cabinet / Drawer Pull Bars

INTERIOR DÉCOR

Interior Wall Construction on 16" Centres Interior Vinyl Wrapped Wall Paneling Vinyl Wrapped Drywall Ceiling Throughout
White 2 Panel Interior Doors Throughout
Brushed Nickel Door Knob Hardware Throughout
Durable Rolled Vinyl Flooring Throughout
Custom Designed Coordinated Valances Throughout
Day/ Night Shades with Patio Door Vertical BlindPre-finished White Wire Shelving/ Closet Rod
3/4" Door & Window Jambs Throughout
2 ¾" Crown Molding Throughout
1 7/16" Door and Window Casing Throughout
(3) Cabinet Colour Options Available
(4) Interior Décor Packages Available

WINDOWS & DOORS

White Single Hung Thermopane Vinyl Windows
White (6') Vinyl Thermopane Patio Door
No Window Grills
Insulated Aluminum Exterior Door w/ Transom Light (32" x 82")
Aluminum Storm Door with Screen (32" x 80")
¾" Window and Door Jambs
Spray Foam Insulated Windows and Doors

HEATING & COOLING

40,000 BTU Forced Air LP Furnace EL Ignition Analog Wall Mount Thermostat Heat Duct & Registers Within Insulated Floor Cavity Prep for Basement Air Conditioning Unit

PLUMBING

Uponor ProPex – Polyethylene Water Lines ABS Drainage / Waste Pipes Water Heater By-pass & Low Point Drain 16GAL LP Water Heater with DSI Ignition

BATHROOM

Custom Built Modular Cabinet Vanity White Porcelain Sink 54"/46" Molded Fiberglass Tub/Shower Polished Chrome Shower Rod with Curtain Polished Chrome Towel Bar & Tissue Holder Polished Chrome Diverter, Tub & Shower Faucet Polished Chrome Vanity Faucet 1.28gal Low Flush Residential Toilet Insulated Tank 70 CFM Exhaust Fan Medicine Cabinet with Mirror on Door

BEDROOMS

(MBR) Queen Built-In Bed w/ Drawers & Headboard (MBR) Queen Mattress (MBR) Queen Bedspread, Pillows, Shams & Skirt (MBR) Overhead Cabinets Above Bed (MBR) (2) Modular Night Stands with Open Shelf (Bunk) Bedspreads, Pillows, and Shams (Bunk) Fabric Storage Bins Below Bottom (Bunk) 5" Foam Mattresses (Bunk) Powder Coated Steel Railing and Ladder

EXTERIOR

GENTEK D-4.5 Vinyl Siding – Driftwood Finish Colonial Style Shutters – Front end wall White Vinyl Soffit & Aluminum Fascia

ADDITIONAL FEATURES

Queen Fabric Sofa W/ Hide a Bed OR Sectional Accent Tub Chairs, Coffee and End Tables Dinette Table with (4) Seats Chairs / Bar Stools / Counter Stools

Fredericton - (F3812) 450 SQ.FT.



Fontrose - (F3714) 540 SQ.FT.



Forester - (F3612 + F1812) 426 SQ.FT. + 213 SQ.FT.



Fonthill - (F3714) 502 SQ.FT.



Florence - (F3714) 502 SQ.FT.



Fenwick - (F3812) 454 SQ.FT.



Flexton - (F3414) 462 SQ.FT.



Freemont - (F3812) 450 SQ.FT.



Freedom 2 - (F3812) 450 SQ.FT.



Ferrensby - (F4012) 467 SQ.FT.



Freedom 3 - (F3812) 450 SQ.FT.





The history of Building something better

Since its inception in 1950, General Coach Canada has been a distinguished manufacturer in the RV industry, creating unique Canadian products with global applications. With over 73 years in operation, General Coach has manufactured all types of recreational units and evolved through the eras of change.

In 2010, General Coach Canada became a privately owned company. The Faulkner Family, led by Roger Faulkner and his son Chris Faulkner embarked on their vision of Building Something Better. Over the years they have successfully branched out into several unique markets including, but not limited to Park Models, Manufactured Homes, Rental Cabins & Office Trailers. In 2019 they expanded their production capabilities by adding a 40,000 sqft facility, which operates the Travel Division – manufacturing Citation Travel Trailers & Truck Campers, Portable Washrooms and a line of custom Theatrical Trailers that are shipped globally. Not long after this, Roger's daughter Heather Millar joined the management team and has become an integral part of operations.

The slogan serves as a testament to the company's unwavering pursuit of improvement in every aspect of its operations, from design and construction to customer satisfaction. By embracing the ethos of "Building Something Better," General Coach Canada not only reflects its ambitious spirit but also instills confidence in customers, assuring them that they are investing in a product that surpasses expectations and sets new benchmarks in the industry.



The True North, Comfortable and Free







73 Mill Street, Hensall, Ontario NOM 1X0

855.262.2600

info@generalcoachcanada.com

Associate Members of:

www.generalcoachcanada.com

ATLANTIC XX GO RVing.

PROUD MEMBER OF

General Coach Canada reserves the right to improve or modify the product, which may change specifications, designs or prices. Information contained in this brochure is current at the time of printing. Photographs and descriptions may contain some standard features and some optional extras. Some options may only be available on a pre-production basis. All specifications are approximate. Not all available options are listed.

Printed in Canada

DASIS